

Bridging the gap: No learner left behind

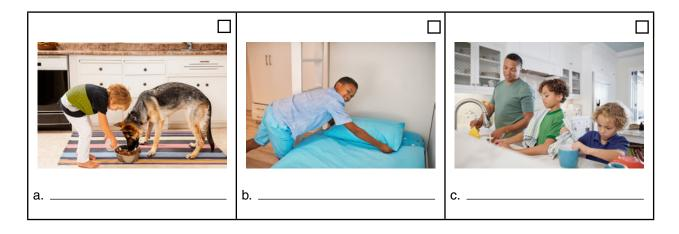
Think and Talk

1. Do you help at home? Think about what you do and talk to a partner.

Vocabulary

2. Look at the photos and tick the chores you do. Then write the name of the chores. Use these words to help you.

cook dinner feed the dog lay the table make the bed tidy up wash the dishes





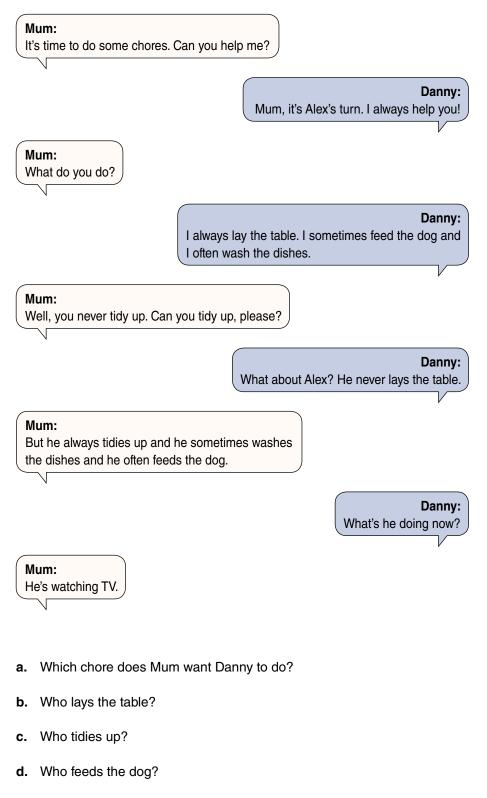




Bridging the gap: No learner left behind

Speaking

3. In pairs, read the dialogue and answer the questions.



e. What's Alex doing now?

Worksheet



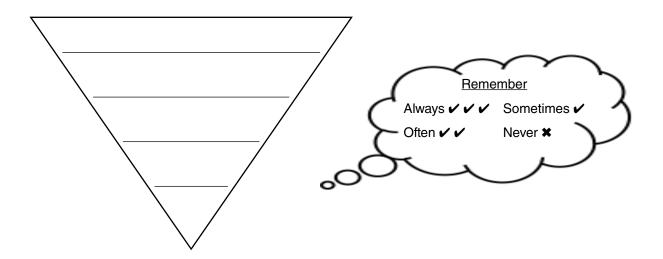


Bridging the gap: No learner left behind

Language Focus

4. Complete the chart with the words provided.





5. Fill in the table with information from the dialogue. Write *always*, *never*, *often*, *sometimes*.

	Danny	Alex
tidy up		
feed the dog		
lay the table		
wash the dishes		

Published by Macmillan Education Ltd. © Macmillan Education Limited 2020. ONLINE TEACHING >> Online Education





Bridging the gap: No learner left behind

- 6. In pairs, ask your partner questions. Then complete the questionnaire with a ✔ or ¥.
 - A: Do you make the bed?
 - B: I always make the bed.

Do you ?				
	Always	Often	Sometimes	Never
Tidy up				
Feed the dog				
Cook dinner				
Lay the table				
Wash the dishes				
Make the bed				

7. Write sentences about your partner.

My partner

Worksheet

