

Going shopping 2

by Maria Toth

Age: Primary (6-11)

<u>Language aim:</u> To practise talking about money and prices; to learn or revise vocabulary for

products and names of shops

Time: 30 minutes

Student grouping: Groups of four

<u>Materials:</u> One copy of Worksheets 1–5 per group of four students (all cut along the dotted lines); one dice per group; one counter per student

Language focus: Have you got ...? Yes, I have.
No, I haven't; How much is it? X pounds and X pence; Shops: supermarket, toyshop, clothes shop, newsagent, greengrocer; Products: chocolate, cola, a yoghurt, a pizza, milk, hamburgers, eggs, a ball, a model car, a toy aeroplane, a (handheld) game console, oranges, pears, lemons, apples, bananas, grapes, a pend/, a notebook, a newspaper, a magazine, a pair of jeans, a T- shirt, a jacket

Aim of the game: To be the first player to buy all the items and complete all the prices on your

shopping list

Introduction

Write all of the items on the shopping lists (Worksheet 3) on the board and ask the class to group them according to how they are usually packaged – packet, box, tin, bag, no packaging, etc.

Write up the names of the shops from the language focus above and ask the class to decide which items can be bought in each shop.

Playing the game

Step 1

Divide the children into groups of four.

Step 2

Give each player two shop cards from Worksheets 1 and 2 (there are a total of eight shops), but tell them not to show their shops to each other. They fold their shop-front cards along the solid line (with the images on the outside), so that each player can see their own items, but the other children in the group can only see the shop name.

Step 3

Give out one shopping list from Worksheet 3 to each player. Ask the class to check their shops to see if they already 'own' any of the products on their list. If they

do, they put a tick in the box next to the name of the product and write the price in the space provided.

Step 4

Hand out one GOING SHOPPING board (Worksheet 4) and one set of the questions cards (taken from Worksheet 5) to each group. Place the question cards face down in a pile by the side of the GOING SHOPPING board.

Step 5

Each player takes a counter and places it on the START square. Players take it in turn to throw the dice and to progress round the board. If a player falls on a 'shop' square, they can ask the owner of the shop for one of the items on their shopping list. For example, if child A falls on THE NEW NEWSAGENT and has a newspaper on their shopping list, they ask the owner of THE NEW NEWSAGENT 'Have you got a newspaper?' The owner replies 'Yes, I have.' Child A then asks 'How much is it?' and the shop owner answers '30 pence.' Child A places a tick in the box and writes the price on her shopping list. It is now the next player's turn.

Step 6

If a player falls on one of their own shops or on STOP AND HAVE A REST or on STOP AND HAVE AN ICE-CREAM, it is the next player's turn. If a player falls on a '?' square, they pick up a question card and follow the instructions. For example, You have a new shop. Take THE NEW NEWSAGENT. If the player who acquires the new shop still has an item to buy from THE NEW NEWSAGENT, they can tick this off the shopping list.

Key:

Shopping list 1

apples 45p oranges 65p some milk 80p a notebook 30p a T-shirt £6.00 a games console £15.00

Shopping list 2

grapes 70p lemons 50p 6 eggs 80p a bottle of cola 30p a magazine 80p a pair of jeans £20.00

Shopping list 3

pears 85p hamburgers 80p chocolate 30p a pencil 20p a ball £2.50 a toy aeroplane £2.00

Shopping list 4

bananas 70p a pizza £2.50 a yoghurt 30p a newspaper 50p a model car £3.00 a jacket £15.60





Going shopping 2

by Maria Toth







a toy aeroplane £2.00



a ball

£2.50



a games console £15.00



a model car £3.00



SUPERMARKET ABAUS BHT



SUPERMARKET THE SURPRISE



pizza £2.50



80p



2 burgers 80p



q08 6 eggs



chocolate 30p



cola 30p



a yoghurt 30p




Going shopping 2

by Maria Toth

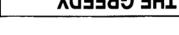




GREENGROCER THE GREEDY



GREENGROCER THE GENEROUS





oranges 65p



pears 85p



lemons 50p



apples 45p



bananas 70p



grapes 70p





TNBBASWB W3N 3HT



CLOTHES SHOP THE COLOUR



a pencil 20p

a notebook 30p

a newspaper 50p

a magazine 80p



a pair of jeans £20.00

a T-shirt £6.00

a jacket £15.60

VORKSHEET 3

YOUNG LEARNERS



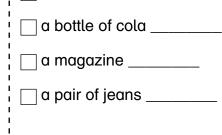
Going shopping 2

by Maria Toth



Shopping list 1

- ___ apples _____
- oranges _____
- some milk _____
- a notebook _____
- a T-shirt _____
- a games console _____



grapes _____

lemons _____

☐ 6 eggs _____





Shopping list 2

Shopping list 3

- ___ pears _____
- ____hamburgers _____
- chocolate _____
- a pencil _____
- a ball _____
- a toy aeroplane _____



Shopping list 4


- ____bananas _____
- __ a pizza _____
- a yoghurt _____
- a newspaper _____
- a model car _____
- __ a jacket _____





Going shopping 2

by Maria Toth





| Going | shop | ping | 2 |
|-------|------|------|---|
| _ | | | |

by Maria Toth You have got a new Give a shop to the person Take a shop from the person shop. Take THE NEW on your left. on your right. NEWSAGENT. Give the food on your You have got a new shop. shopping list back to Take THE SURPRISE Have another turn. the shops. SUPERMARKET. This is a THE COLOUR CLOTHES SECRET WINNER CARD. This is a fruit card. You SHOP is closing. Tick all the You can buy all the things can have any fruit. Ask 'How clothes on all the shopping on your shopping list and much are they?' lists and write the prices. win the game! Give all the toys back to the toy shops from Go shopping in any shop. Have another turn. Shopping lists 1 and 4.

