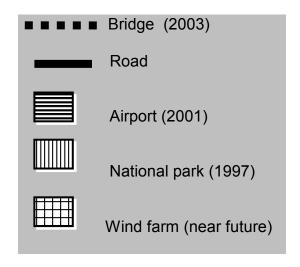
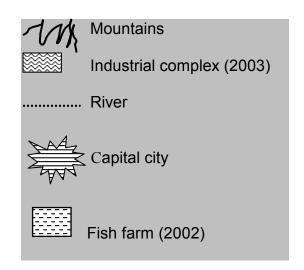


Exercise 1: simple maps

Study the **Key** and the Maps 1-6 below **Key**








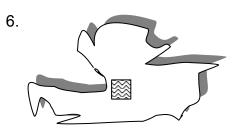






3.









Now make a sentence for each map. One sentence has been done for you.

A lies in the south west C the north of the island of the island of Simia. of Simia to the east coast. **B** An airport was **D** the east to the south west coast. F A road runs from E lies in the north **G** A national park, I opened in 2001 (H An industrial complex was J on the south-east coast K The capital city L west of the island of Simia. M A river N of the island of Simia. O flows from the mountains in P built in 2003 on the west coast of the island. **Q** which was established in 1997,





Key

- 1. An airport was opened in 2001 on the south-east coast of the island of Simia.
- 2. The capital city lies in the north west of the island of Simia.
- 3. A road runs from the east to the south west coast.
- 4. A river flows from the mountains in the north of the island of Simia to the east coast.
- 5. A national park, which was established in 1997, lies in the south west of the island of Simia.
- 6. An industrial complex was built in 2003 on the west coast of the island.

