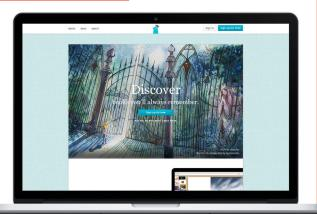
Tech Tools for Teachers

Digital Narrative

Creating a digital storybook

This how-to guide will show you how to create a digital storybook using a web-based tool called Storybird.

Creating a digital narrative is a great way to get students using their English to create stories and develop their writing skills. Using digital images to illustrate stories will spark creativity and encourage students to produce their best work. Best of all, it's very quick and easy to do.



one stop english

com

	2	Regu	ılar user			3 The second second of the test and second s		
						Create a class account		
		Educato	or / Teacher					
		Student						
<complex-block></complex-block>								
<complex-block></complex-block>		Protessi	ional writer					
<complex-block></complex-block>		Professional Artist						
		(You can change thi	is later in your S	Settings)		Create Class account		
	4		TOU 51000	WRITE READ		2 Q W		
	-							
			Classes Blog	9		onestopenglishtstorybook:		
FUNT The function of the functio			Onestopenglish	n story class 👻		Roview Students Assignments Library 🐢		
			Manage Students	Add or Invite Students	Move Students			
			Greate new account			OPTION 2 Join existing student accounts to your class.		
				East Manual		CLASS ACCESS CODE:		
Improve the find the state of the			Username	First Name	Last Name	DTXUT		
Image: A finite in the finite intervent of the finite intervent of the sector of the sect								
Image: A finite in the finite intervent of the finite intervent of the sector of the sect			Username	First Name	Last Name	and use this code to connect to your class. (Less typing for you :)		
			Username	First Nome		Note: Linsure they choose "Student" during		
Image: The transme in the transme in the transme in the transme interference of the transme interferenc						Ind the "Join Class" form on their "Class" fab.		
			Username	First Nome	Lost Nome	Note that student emails are not required (but are optional for older students).		
Image:					Last Namo			
Teste an Assignment Teste an Assignment Designer plot any assignment Designer								
Create an Assignment Name Oradipengita hang soggenent Base Oradipengita hang soggenent Base sogenet, tags Base sogenet, tags								
Create an Assignment Name Oradipengita hang soggenent Base Oradipengita hang soggenent Base sogenet, tags Base sogenet, tags								
Create an Assignment Name Oradipengita hang soggenent Base Oradipengita hang soggenent Base sogenet, tags Base sogenet, tags								
Create an Assignment Name Oradipengita hang soggenent Base Oradipengita hang soggenent Base sogenet, tags Base sogenet, tags				WRITE READ		2 Q W		
Name Oresidepregnin story assignment Hold the maignment dust? Description Description Accreate your rang your story young Accreate your rang yourang yourang your rang yourang your rang your rang your rang your r	5							
Description Reverse your very cost skry very A summary or of disturbative be equiptive the conjectured 10000 10000 Note is the productive cost on the productive be equiptive to the conjectured Note is the productive cost on the productive be equiptive to the conjectured Note is the productive cost on the productive be equiptive to the conjectured Note is the productive cost on the productive be equiptive to the conjectured Note is the productive cost on the cost on the productive be equiptive to the cost on th			Create an Assi	ignment				
Decision Decision Control Enclose Enclose In the physical structure by dear structur			Name	Onestopenglish story as	ssignment	What's the assignment calles?		
Decision Decision Control Enclose Enclose In the physical structure by dear structur			Description			Assertance or ad al inductions is and in the socionment		
Mode It Mp Adarydid caratedhe carp kear The with approximation paragement is bandware. Tota with approximation paragement is bandware. Standbare Chr. Standbare is the same and with approximation. Tota with approximation paragement is bandware. Standbare Chr. Standbare is the same and with approximation. Tota with approximation paragement is bandware. Standbare Chr. Standbare is the same and with approximation. Tota with approximation paragement is bandware. Standbare Chr. Standbare is the same and with approximation paragement is the same and with approximation. Tota with approximation paragement is the same and with approximation paragement is the same			Description	To create your very own Storybird.	story using	nuurina) vi ait ai iuuuuvaa ay siyaaraa aaagirinta.		
Mode It Mp Adarydid caratedhe carp kear The with approximation paragement is bandware. Tota with approximation paragement is bandware. Standbare Chr. Standbare is the same and with approximation. Tota with approximation paragement is bandware. Standbare Chr. Standbare is the same and with approximation. Tota with approximation paragement is bandware. Standbare Chr. Standbare is the same and with approximation. Tota with approximation paragement is bandware. Standbare Chr. Standbare is the same and with approximation paragement is the same and with approximation. Tota with approximation paragement is the same and with approximation paragement is the same								
Mode It Mp Adarydid caratedhe carp kear The with approximation paragement is bandware. Tota with approximation paragement is bandware. Standbare Chr. Standbare is the same and with approximation. Tota with approximation paragement is bandware. Standbare Chr. Standbare is the same and with approximation. Tota with approximation paragement is bandware. Standbare Chr. Standbare is the same and with approximation. Tota with approximation paragement is bandware. Standbare Chr. Standbare is the same and with approximation paragement is the same and with approximation. Tota with approximation paragement is the same and with approximation paragement is the same								
Mode It Mp Adarydid caratedhe carp kear The with approximation paragement is bandware. Tota with approximation paragement is bandware. Standbare Chr. Standbare is the same and with approximation. Tota with approximation paragement is bandware. Standbare Chr. Standbare is the same and with approximation. Tota with approximation paragement is bandware. Standbare Chr. Standbare is the same and with approximation. Tota with approximation paragement is bandware. Standbare Chr. Standbare is the same and with approximation paragement is the same and with approximation. Tota with approximation paragement is the same and with approximation paragement is the same								
Object Object Second S				47/500				
Image:			Media	ie. http://storybird.com/a	art/the-only-bear/	This will accompany your assignment, to explain or inspire. Use mode from Strenderd Wallitabe Verseo or School Babe.		
Operating Operating Indext Image Image: Indext Image Answ. Image: Indext Image Indext Image Image: Indext Image Indext Image: Indext Image Image: Indext Image Image:								
Attests # Oper if attests Distance Distance <thdistance< th=""> Distance Distance</thdistance<>						Neder: your district may block some video sites. Check with IT		
Cost a sportic stat C			Upload image	Browse. No file select	ted.			
Femal. © Longtom Book (multi-chaptor) Tric can Service and and the solution for the solutio			Artwork	O Use a specific artist		Via recommenduality al antistrumente ta puo oraality Neverus, santottara puo mai markati. Naca ai na aikati pu Sennatus tu puo markati puo puo aikati puo		
Picture Book (multi-page)								
			Format	Picture Book (multi-pi	18(30)	ren um americane additist is details phone box tensis or isane the editart ID Mon ² and Mithem dhuse.		

1. First go to Storybird at storybird.com . You could start by looking at some of the existing digital storybooks on the site before you create your own. Do this by clicking on the READ tab.

2. To create an account, click Sign up for Free. Then, select your role. If you choose Educator / Teacher, you can manage your class of students and set assignments.

3. Choose a username and input your details. You will then be asked to include details about your class and upload an avatar. Next, you are given the option to invite your students.

4. You can add students manually if they haven't already registered with Storybird, or give them a class access code which they can enter when they register. Once your class is set up, you can start setting assignments.

5. To create an assignment, Click Assignments and Create an assignment. You will be asked to fill in some basic details and choose a piece of media for students to base the assignment on. This can be any media from Storybird, YouTube,

© Macmillan Publishers Limited, 2015 METHODOLOGY / Tech Tools for Teachers / Digital Narrative / How to make a digital storybook using Storybird Tech Tools for Teachers

onestopenglish

Vimeo or SchoolTube. Select the media you want and paste it into the appropriate box. Then click Save Assignment.

6. It is easy to edit the details here later by going back to the Assignments page and clicking Edit Assignment. This section also allows you to set the assignment's due date.

7. Now that you have an account, you can start creating your first Storybird. To do this, click on Write. When the page opens, you'll see different example images from each collection. You have the option to search artwork tags to see different images.

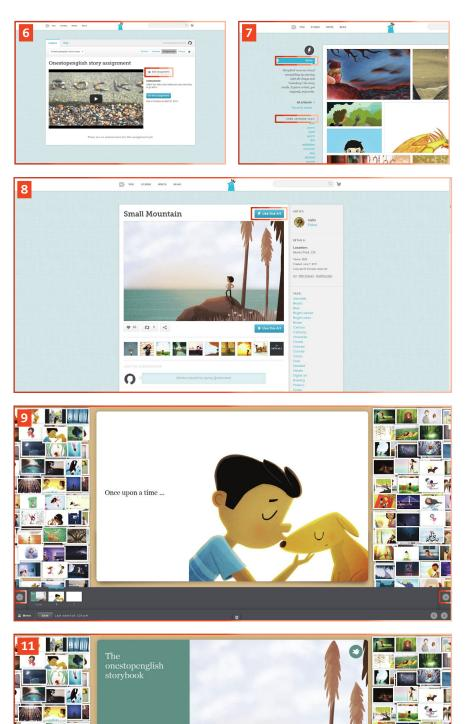
8. When you see an image you like, click on it to see the rest of the collection. Then click Use this Art and select Picture Book to make your book.

9. The first and cover pages of your book will appear, and you will be able to add in your text. To add or remove pages, click the plus and minus buttons at the left and right sides of the screen. To change the artwork on a page, simply click and drag a new image into the frame and this will change the image.

10. Keep adding pages and dragging on images until you have a suitable sequence and you're happy with your story.

11. Finally, click on the cover to give your Storybird a name and <u>Save</u>.

12. You can choose to publish your storybook or invite collaborators. To invite collaborators, click on Menu and then Invite collaborator.



NH LINNI

anim O

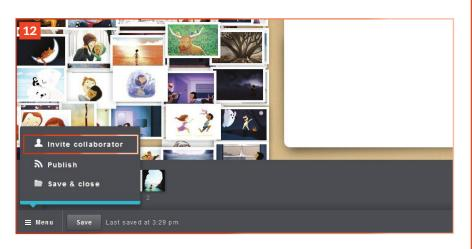


Tech Tools for Teachers

by Nik Peachey

one stop english .com

13. This will give you option to invite students from the class that you have set up. Each person you send your book to will get an email message and a link inviting them to add to the book.



13	🕞 чов зталю	чинт якла 🖉 🔍 🕷	
	Invite collabora	tor for The onestopenglish storybook	
	Cover	žina-*	
	From	onestopenglishtstorybook	
	Invite	Invite someone from the class list.	
		OR First name	
		Pess sama Recipient email	
	Mossage		
	Invite Cance		

So now you've seen just how easy it is to create digital narrative and set digital assignments for your students, why don't you give it a try? Your students can produce beautifully illustrated stories that they can be proud of and share with each other and with parents and friends. Good luck!

